





www.outway.com.au

outway.au@gmail.com





"Rise in Mel" -Solar Wall Light

Housing

Reinforced die-cast aluminum alloy | High strength | Impact-resistant (IK08 rating) | Corrosion-resistant (1,200hr salt spray test)

Solar Panel

High-efficiency monocrystalline silicon | 4.5W rated output | 23% conversion efficiency

Battery

Integrated LiFePO4 cell | 6,000mAh capacity | 2,000-cycle lifespan | UL 2054 certified

Security

Grade 304 stainless steel expansion bolts | 12kN tensile strength







34cm "Rise in Mel"

-Solar Garden Light

Adjustable Color Temperature

3000K、4500K、6500K

Housing

Reinforced die-cast aluminum alloy | High strength | Impact-resistant (IK08 rating) | Modular pole system

Solar Panel

High-efficiency monocrystalline silicon | 4.5W rated output | 23% conversion efficiency

Battery

Integrated LiFePO4 cell | 8,000mAh capacity | 2,000-cycle lifespan

Security

Grade 304 stainless steel expansion bolts | 12kN tensile strength

Assembly

Modular pole system | Dual-height adjustment (39cm/71cm)



01 www.outway.com.au 02





34cm "Rise in Mel"

-Solar In-Ground Light

Adjustable Color Temperature

3000K,4500K,6500K

Housing

Reinforced die-cast aluminum alloy | High strength | Impact-resistant (IK08 rating) | Modular pole system

Solar Panel

High-efficiency monocrystalline silicon | 4.5W rated output | 23% conversion efficiency

Battery

Integrated LiFePO4 cell | 8,000mAh capacity | 2,000-cycle lifespan

Assembly

Modular pole system | Dual-height adjustment (50cm/75cm)







71cm "Rise in Mel"

-Solar In-Ground Light

Adjustable Color Temperature

3000K,4500K,6500K

Housing

Reinforced die-cast aluminum alloy | High strength | Impact-resistant (IK08 rating) | Modular pole system

Solar Panel

High-efficiency monocrystalline silicon | 4.5W rated output | 23% conversion efficiency

Battery

Integrated LiFePO4 cell | 8,000mAh capacity | 2,000-cycle lifespan

Assembly

Modular pole system | Dual-height adjustment (50cm/75cm)



03 www.outway.com.au 04

Lighting Features •



Color Temperature Options •



Reinforced Die-Cast Aluminum

- ·Seamless molding, ultra-high rigidity
- ·Slim profile with premium texture
- ·Superior corrosion resistance





Moon-inspired original exterior design

· Design inspiration derived from the moon





IP65 waterproof rating

· Reliable operation in rain or shine









4500K / Pure White



6500K / Warm White



Application Scenarios:

Beam Angle: 180° wide illumination.

Ideal for: Villa gardens, residential courtyards, park plazas, landscape areas, modern architectural lighting.

Installation spacing: 3-5 meters recommended.

<u>05</u> www.outway.com.au <u>06</u>

Product Specifications •

Model			
"Rise in Mel" Multi-purpose Solar Light	PT033PRO		
Category			
Monocrystalline Silicon Solar Panel (W)	4.5W / 5V		
LiFePO4 Battery (mAh)	3.2V / 6000mAh		
Light Source	2835		
LED Quantity	40pcs		
Housing Material	Die-Cast Aluminum + PC Lampshade		
Color	Black		
Net Weight (kg)	Wall light (1.15kg) 、34cm(2.16kg)、71cm(2.49kg)		
Product Size (mm)	237mmx140mmxH340/710mm		
Installation Distance (m)	3-6m		

Performance	
Rated Power (W)	4.5W
Input Voltage (V)	DC 3.2V
Color Temperature (K)	3000K / 4500K / 6500K
Luminous Flux (lm)	290.21lm(3000K)、325.84Im(6500K)
Color Rendering Index	CRI > 80
Operating Time (Light Control Mode)	3~5 rainy days
Waterproof Grade	IP 65
Luminous Angle	180°

Operating environment +	
Operating environment	-25°C~ 50°C
Operating humidity	10%-90%

Lights Dimensions Diagram •





Garden Light*1

Single Color Box

Fixture Master Carton

Туре	Packaging Type	Quantity per Unit	Carton Quantity	Carton Dimensions (mm)	Net Weight (kg)	Gross Weight (kg)
Solar	Inner Box	1	1	325 x 240 x 180		3.35
	Outer Box	4	1	510 x 390 x 350	10.4	13.4

Net weight and gross weight are for reference only

Luminaire Details •



High-lumen 2835 chip

High-power LED chip, bright light, lifespan up to 80,000-100,000 hours.



LiFePO4 battery (6Ah)

High safety, 2000+ charge cycles, fast charging



Waterproof button switch

Light activates automatically at dusk.

(Note: Solar panel requires darkness to trigger illumination)



Monocrystalline solar panel

High-efficiency photovoltaic conversion, rapid energy storage. Charges normally in rainy/overcast conditions.

Milky White PC Lamp Shade

Extensive illumination coverage with soft, even light diffusion

PC material: UV-resistant, high hardness



Reinforced Die-Cast Aluminum


Full aluminum construction, weatherproof and durable for outdoor use


Installation: Insert fixture into pre-drilled hole; Two-section pole assembly Secure base with 2 expansion screws or use ground spike for lawn insertion Rise in Mel /Multi-purpose solar light **Primary Applications:** Landscape lighting for villa gardens, park communities, industrial campuses, villa courtyards, and modern architectural environments.

Side-Emitting Optics

Installation Distance: 3-6 meters

www.outway.com.au www.outway.com.au






www.outway.com.au <u>12</u>





13 www.outway.com.au www.outway.com.au 14













www.outway.com.au <u>16</u>